

Grandstream Networks, Inc.

TR-069 Information





Table of Contents

SUPPORTED DEVICES	4
INTRODUCTION	5
What is TR-069?	5
Why use TR-069?	
TYPICAL SCENARIO	6
RPC METHODS	7
TR-069 DATA MODEL	8
TR-106 DATA MODEL	9
TR-104 DATA MODEL	9
SCOPE OF THE REMOTE MANAGEMENT	10
INTEROPERABILITY AND DEPLOYMENT	10
TR-069 CONFIGURATION ON GRANDSTREAM DEVICES	10
STANDARDS COMPLIANCE	12
TR-069 Amendment 2 (Partially Compliant)	12
TR-106 (Compliant TR-106 Amendment-2)	13
TR-104 (Compliant with SIP)	14
TR-111 (Compliant)	14
TR-143 (Compliant)	14
ACS INFORMATION	15
CONTACT US	15





Table of Figures

Figure 1: TR-069 Typical Scenario	6
Figure 2: TR-069 Data Model Tree	8
Figure 3: TR-104 Data Model	g
Figure 4: TR-069 Parameters	12





SUPPORTED DEVICES

Following table shows Grandstream products supporting TR-069 protocol.

Model	Supported	Firmware	
Enterprise IP Phones GXP21XX Series			
GXP2130/2140/2160 GXP2135/2170	Yes	1.0.7.25 or higher	
	Small Business IP Pho GXP16XX Series	nes	
GXP1610/1615		4.0.4.C or bink or	
GXP1620/1625 GXP1628/1630	Yes	1.0.4.6 or higher	
Mid-Range IP Phones GXP17XX Series			
GXP1760 GXP1780/1782	Yes	1.0.0.37 or higher	
IP Video Phones for Android GXV32XX Series			
GXV3240/3275	Yes	1.0.3.92 or higher	
Audio Conferencing System GAC2500 Series			
GAC2500	Yes	1.0.1.44 or higher	
GXW Series Analog Gateways GXW42XX / GXW40XX Series			
GXW4004/4008 GXW4216/4224/4232/4248	Yes	1.0.15.5 or higher 1.0.5.16 or higher	
Analog Telephone Adaptors HT5XX / HT7XX / HT8XX Series			
HT502/503	Yes	1.0.15.5 or higher	
HT701/702/704		1.0.8.2 or higher	
HT802/812/814		1.0.2.5 or higher	
Cordless IP Phones DP750/DP720 Series			
DP750	Yes	1.0.1.20 or higher	





INTRODUCTION

What is TR-069?

It is a protocol for communication between CPE (Customer Premise Equipment) and an ACS (Auto Configuration Server) that provides secure auto-configuration as well as other CPE management functions within a common framework.

TR-069 stands for a "Technical Report" defined by the Broadband Forum that specifies the CWMP "CPE WAN Management Protocol". It commonly uses HTTP or HTTPS as transport for communication between CPE and the ACS. The message exchange is using SOAP (XML_RPC) for configuration and management of the device.

Last published version of the standard is amendment 2 (CWMP1.1). The core defines the protocol, session establishment, message exchange structure, and Remote Procedure Calls.

Why use TR-069?

Service Providers, using TR-069, can have one common platform to manage all Grandstream devices and other CPEs, no matter neither the device type nor the manufacturer.

This common application was not easily achieved before due to CPE vendor's proprietary mechanisms for provisioning/management.





TYPICAL SCENARIO

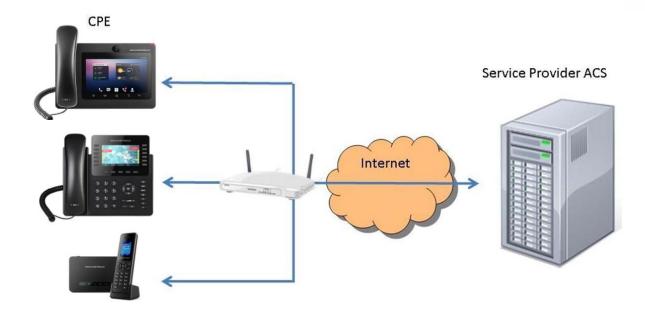


Figure 1: TR-069 Typical Scenario

The Previous figure shows a common customer installation. Where CPEs (Grandstream devices) are behind a router/gateway and they connect to the ACS via TR-069 so they can get managed remotely.

Normally TR-069 provisioning/management will be used by service providers in large scale deployments. Therefore, units need to be initially provisioned with the ACS connection parameters before being able to connect with the server. There are several ways to work this initial configuration as per-provisioning before sending unit to end user. However, Grandstream provides a redirection/provisioning service called GAPS that can take care of initial ACS parameters setup.





RPC METHODS

The following table provides a description of supported TR-069 RPC methods by Grandstream devices. Some models may have some extra methods (vendor-specific methods) that are not shown in the table below. Please, contact Grandstream for more information.

Methods	Description
GetRPCMethods	Sent by the ACS to discover the set of methods supported by the CPE it is in communication with.
GetParameterNames	This method is used by an ACS to discover the device supported parameters. When called, this method returns a list of parameter names on the device. Depending on the method parameters, this can be called for complete and partial parameter paths on the device.
GetParameterValues	This method is used by an ACS to obtain the value of one or more CPE parameters.
GetAttributeValues	This method is used by an ACS to read the attributes associated with one or more CPE parameters.
SetParameterValues	This method is used by an ACS to modify the value of one or more of the device's parameters.
SetAttributeValues	Changes the attributes (modifiers) of the specified path. The path can be complete or partial.
AddObject	Adds a new instance of an object defined on the device.
DeleteObject	Deletes an instance of an object defined on the device.
Download	This method is used by the ACS to cause the CPE to download a specified file from the designated location. Filetype supported by Grandstream devices are: 1 Firmware Upgrade Image 3 Vendor Configuration File
Upload	This method is used by the ACS to cause the CPE to upload a specified file from the designated location. Filetype supported by Grandstream devices are: • 3 Vendor Configuration File
Reboot	Reboots the device.
FactoryReset	Factory reset CPE settings to default. This method doesn't affect TR-069 settings.

Important Notes:

1. TR-069 defines the RPC methods "FactoryReset" and "Reboot", there are some special request for it. As follows:





- For Factory Reset: This method resets the CPE to its factory default state. It should be used with
 extreme caution. The CPE MUST initiate the factory reset procedure only after successful
 completion of the session.
 - In order to make sure the CPE can connect to ACS server, the settings for TR-069 and internet will not be reset.
- For Reboot: This method causes the CPE to reboot. It should be used with extreme caution. The CPE MUST send the method response and complete the reminder of the session prior to Rebooting.
- If these two RPC methods are called to be used with other RPC methods during one session, they
 will be initiated in time and other RPC methods will be cancelled. It's recommended to keep
 FactoryReset or Reboot method as last RPC method during one session.
- 2. FactoryReset & Reboot may not be effective immediately.

If the request is received while the device is in call, reboot or factory reset will not be effective immediately and will be delayed until device ends active call.

TR-069 DATA MODEL

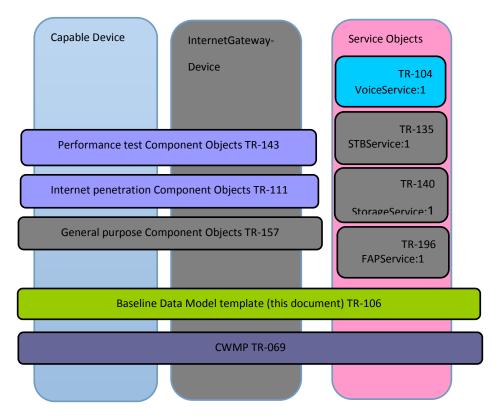


Figure 2: TR-069 Data Model Tree

CWMP defines different data models for different kinds of device as shown in figure above. All Grandstream devices with CPE are only SIP compatible, for this reason, our data model is loyal to TR-106 and TR-104.





TR-106 DATA MODEL

This technical report specifies a baseline object structure to be supported by any TR-069-enabled device. And the device according to the function which can be divided into two types.

Grandstream devices with CPE belongs to capable one (other than an Internet Gateway Device), so the root object for TR-069 data model tree is "Device" (for more details, please refer to TR-106 Amendment-2 chapter 2.1.1). The object version is loyal to Amendment-2.

TR-104 DATA MODEL

This technical report defines the data model for provisioning of VoIP devices by an ACS using the mechanism defined in TR-069.

All Grandstream devices are only SIP compatible, for this reason, only objects and parameters related to SIP are implemented from the data model.

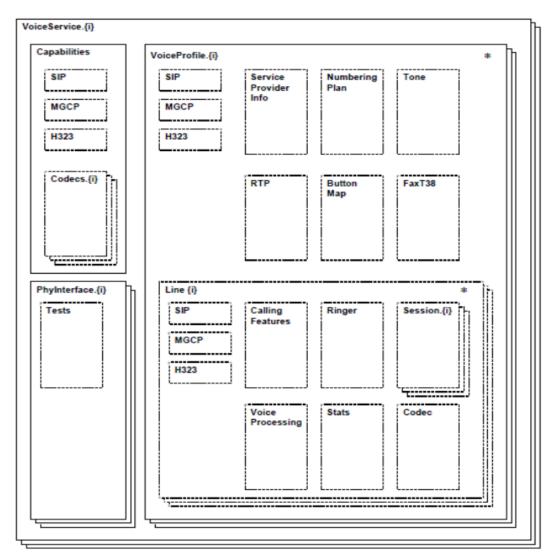


Figure 3: TR-104 Data Model





SCOPE OF THE REMOTE MANAGEMENT

Auto-Configuration:

This mechanism allows the Grandstream device auto-provisioning at the time of initial connection, and the ability to re-provision at any subsequent time. For initial ACS parameters provisioning please refer to the GAPS redirection service.

• Firmware Management:

TR-069 provides tools to manage downloading of CPE software/firmware image files. The protocol provides mechanisms for version identification, file download initiation (ACS initiated downloads and optional CPE initiated downloads), and notification of the ACS of the success or failure of a file download.

Configuration or environnements variables changes notification :

TR-069 provides support for a CPE to make available information that the ACS may use to monitor the CPE's status and performance statistics. This is done by defining the conditions under which a CPE should actively/passively notify the ACS of changes.

Enabling / disabling features remotely:

For example, VoIP accounts can be easily activated by sending a TR-069 RPC. Additionally, other more advanced applications as pushing contents or customizing the GUI can be done by using vendor parameters.

Reboot:

Grandstream devices can be rebooted by using the mechanisms established by TR-069.

Factory Reset:

Grandstream devices can be restored with default settings by using the mechanisms established by TR-069. Factory reset from ACS does not affect TR-069 parameters to keep connection enabled with ACS server.

INTEROPERABILITY AND DEPLOYMENT

- Service provider contacts Grandstream sales department to establish initial relationship and provide both parties technical contact information.
- Service provider sends to Grandstream the requirement list and/or expected provisioning flow chart.
- Grandstream works together with service provider and ACS vendor to get the test cases and testing accounts.
- Testing and corrections.
- Initial deployment and verification.

TR-069 CONFIGURATION ON GRANDSTREAM DEVICES

Normally ACS configuration settings are pre-provisioned by the service provider or the Grandstream device is redirected by our GAPS to the location where the service provider has each device configuration file. However, we still have a graphic interface for easy testing and debugging.





To configure TR-069 on Grandstream devices, set following parameters:

Parameter	Description
ACS URL	URL of the TR-069 ACS, Grandstream device will try to connect and send messages to this server.
TR-069 Username	Username used for the HTTP authentication against the ACS.
TR-069 Password	Password used for the HTTP authentication against the ACS.
Periodic Inform Enable	Enables periodic inform. If set to "Yes", the device will send inform packets to TR-069 ACS server.
Periodic Inform	Periodic time when Grandstream device will send inform packets to TR-069 ACS
Interval	server. This option is specified in seconds. The default value is 86400.
Connection Request Username	Username to authenticate incoming connection requests.
Connection Request Password	Password to authenticate incoming connection requests.
Connection Request Port	Port for incoming connection requests. The default value is 7547 .
CPE SSL Certificate	The Cert File for the phone to authenticate against ACS using SSL.
CPE SSL Private Key	The Private Key File for the phone to authenticate against ACS using SSL.

The screenshot below shows TR-069 on Grandstream GXP2140 as example:





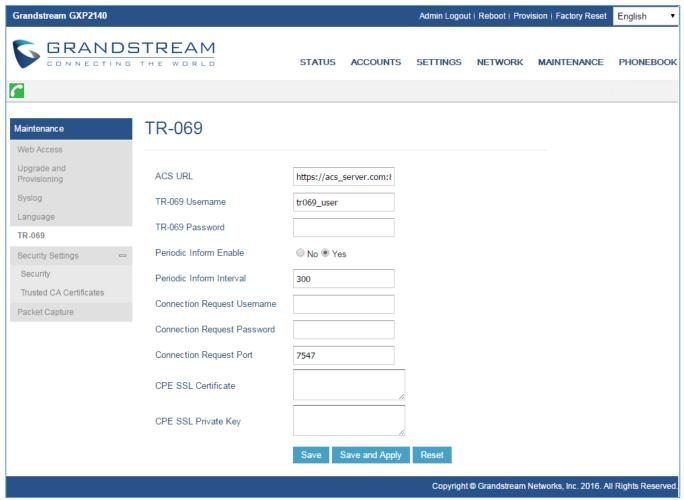


Figure 4: TR-069 Parameters

STANDARDS COMPLIANCE

Currently Grandstream CPEs support the list of standards shown below. For further information about this technical document, please refer to Broadband Forum website.

TR-069 Amendment 2 (Partially Compliant)

RPC Method	Supported	Version of CWMP protocol	Comment
GetRPCMethods	Υ	1.0>	
SetParameterValues	Y	1.0>	
GetParameterValues	Y	1.0>	
GetParameterName	Υ	1.0>	
SetParameterAttributes	Υ	1.0>	





GetParameterAttributes	Υ	1.0>	
AddObject	Υ	1.0>	
DeleteObject	Υ	1.0>	
Reboot	Y	1.0>	
Download	Y	1.0>	
FactoryReset	Y	1.0>	
GetQueuedTransfers	N	1.0>	May be added in the future
Upload	Y	1.0>	
ScheduleInform	Y	1.0>	
GetAllQueuedTransfers	N	1.1>	May be added in the future
ScheduleDownload	N	1.2	May be added in the future
CancelTransfer	N	1.2	May be added in the future
Inform	Y	1.0>	
TransferComplete	Υ	1.0>	

Notes:

- Above supported RPC methods include support of their related fault codes and events.
- In addition to above RPC methods, some Vendor-Specific Events and their fault codes are also supported.

TR-106 (Compliant TR-106 Amendment-2)

There are two special modules: IPPing Diagnostics and Trace Route Diagnostics.

1. IPPing Diagnostics:

SPV "Device.LAN.IPPingDiagnostics.Host" as the host name or address of the host to ping. SPV "Device.LAN.IPPingDiagnostics.DiagnosticsState" as "Requested".

2. Trace Route Diagnostics:

SPV "Device.LAN.TraceRouteDiagnostics.Host" as host name or address of the host to find a route to. SPV "Device.LAN.TraceRouteDiagnostics.DiagnosticsState" as "Requested".





Data Model

Device Summary:

Name	Version
Device	1.2
Baseline	1
UDPConnReq	1
LAN	1
Time	1
IPPing	1
TraceRoute	1
Download	1
Upload	1
VoiceService	1.0
Endpoint	1
SIPEndpoint	1

Some details supported:

- 1. Some special parameter request: When read, this parameter returns an empty string, regardless of the actual value.
- 2. Support Vendor-Specific Parameters.

TR-104 (Compliant with SIP)

Support SIPEndpoint Profile.

TR-111 (Compliant)

TR-111 part 2 defines an extension to TR-069 that allows an ACS to initiate a Session with a device that is operating behind a NAT Gateway. In this mechanism, we use a particular usage of STUN mechanism to complete. This mechanism requires support only in the Device and the associated ACS.

TR-143 (Compliant)

This Technical Report defines an Active Monitoring test suite which can be leveraged by Network Service Providers to monitor and/or diagnose the state of their broadband network paths serving populations of subscribers who It defines two method to monitor and/or diagnose the state of broadband network paths serving populations of subscribers.

Support diagnostics are specified in TR-143 document by broadband-forum. Two types of diagnostics are supported by library (of 3 in total):





- 1. <u>Download Diagnostics</u>:
 - a. SPV "Device.DownloadDiagnostics.DownloadURL" as the URL which used for download test.
 - b. SPV "Device.DownloadDiagnostics.DiagnosticsState" as "Requested".
- 2. Upload Diagnostics:
 - a. SPV "Device.UploadDiagnostics.UploadURL" as the URL of http server which the file will upload to .
 - b. SPV "Device. Upload Diagnostics. Diagnostics State" as "Requested".

ACS INFORMATION

Grandstream has worked or it is currently working with the following ACS vendors:

- Finepoint
- Alcatel/Motive ACS
- ASISco Geremias
- FriendlyACS
- AVSystem
- Sagemcom

For more info regarding interoperability with these vendors or other ACS vendors, please contact Grandstream technical support https://helpdesk.grandstream.com/

CONTACT US

For any additional inquire, please visit our website http://www.grandstream.com/company/contact-us and we will be more than glad to help and provide you specific information regarding Grandstream devices.

